
BD&B-

GRAND HARBOR PROPERTY OWNERS ASSOCIATION MONTGOMERY, TEXAS

BOAT DOCK & BULKHEAD CONSTRUCTION APPLICATION



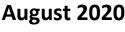
Managed Under

the Cognizance of:

ARCHITECTURAL

CONTROL COMMITTEE

INSTRUCTIONS, REQUIREMENTS AND FORMS FOR BOAT DOCK, BOAT CANOPY & BULKHEAD CONSTRUCTION



Prior Versions are Obsolete



GRAND HARBOR ON LAKE CONROE

PART I. CONSTRUCTION - APPLICATION DOCUMENTATION

All Boat Dock and Bulkhead (BD&B) construction in the Grand Harbor (GH) subdivision begins with submittal of a Property Owners Association (POA) Architectural Control Committee (ACC) "Boat Dock and Bulkhead Construction Application." This completed application, which includes any Dock Canopy Construction and Installation/Replacement, puts forth a large collection of construction-related information and data assembled by the Applicant(s) following the instructions in this booklet. This material should provide sufficient evidence that all essential construction tasks, processes, and procedures, once completed, will meet the requirements and satisfy the guidelines promulgated herein by the GH POA/ACC. The submitted Application effectively becomes a contract by virtue of the vested parties signing the document and subsequent POA/ACC approval; in essence, the Owner/Builder pledging their finished "As-Built" BD&B will adequately represent the "As-Designed" configuration contained in the approved Application package.

PART II. APPLICATION PREPARATION AND INCREMENTAL ACC REVIEWS

In accordance with GH Deed Restrictions, the ACC must process and disposition an Application within sixty (60) calendar days of their completed, formal submittal. Incomplete Application submittals will invariably delay eventual construction start dates because the 60-day processing interval resets after each deficiency is corrected.

The following is a recap of the typical sequence of events in the BD&B Construction life cycle from the POA/ACC perspective:

a) Application Preparation and Submittal

The Property Owner and/or the Builder generates this Application according to included Instructions, completes the document checklist, and endorses and dates where indicated on each sheet.

b) Initial Screen

After formal submittal, the GH POA/ACC Staff screens the received Application and supplemental documents to ensure the Applicant has satisfied the submittal Checklist elements. Partial/ Incomplete applications are not accepted for any reason.

c) <u>Pre-Construction Review</u>

The ACC then reviews the complete application package to determine if the proposed project is projected as within subdivision "Deed Restriction" and architectural control "Construction Requirements," as well as determining if additional explanatory documents are required.

d) Pre-Construction Committee Disposition

At the end of the Pre-Construction Review, the Application is declared adequate or not by Committee members with written notification provided to the Applicant, either allowing construction to proceed or rejection for cause. In most cases, ACC rejection allows for revision and resubmittal into the review cycle. Rejection ends the approval cycle and any correction or modification restarts the 60-day review clock.

e) <u>Refund Request</u>

Once the Suitability check has been performed, the Applicant's Refund Request can be submitted for prompt payment.



PART III. SPECIAL NOTES

a) The GH POA and ACC have no obligation and are not legally liable in approving any improvement or modification to any improvement, from the standpoint of inhabitant safety, adequacy of intended function whether structural or otherwise, or overall improvement conformance to established building codes or other governmental laws or regulations.

b) Applicants are strongly encouraged to engage the services of professional tradesmen or qualified inspectors to validate the design & actual fabrication of the improvement (*or its functional parts*) during the course of construction and at completion. A qualified Inspector is an independent third-party Licensed Architect, Registered Structural Engineer, or Building Inspector certified by the "International Conference of Building Officials" or the "Southern Building Code Congress International."

d) The Construction Requirements in this Application are derived from various Sections in the Grand Harbor Conditions, Covenants and Restrictions (CCR) document. The Applicant(s) are urged to carefully study the contents of the CCRs cited here by Article, Section and Title to ensure Applicant compliance with the purpose/objective of each CCR, Stipulation, Construction Requirement and ancillary Document in this booklet.

	TABLE 1. DECEMATION OF CONDITIONS, COVENANTS AND RESTRICTIONS OF ON ARRIVE I AND IN			
CCR II Section 6. Easements	CCR III Section 15. Views to and from Lake Conroe			
CCR III Section 3. Architectural Control	CCR III Section 16. Walls, Fences and Hedges			
CCR III Section 5. Type: Construct'n, Materials, Landscaping	CCR III Section 18. Utilities			
CCR II Section 7. Utility Easements	CCR III Section 26. Drainage			
CCR III Section 13. Storage, Disposal of Garbage and Refuse	CCR III Section 27. Curb/Driveway Maintenance			
	CCR III Section 28. Driveways			
CCR IV Section 4. Minimum Construction Standards				

TABLE 1: DECLARATION OF CONDITIONS, COVENANTS AND RESTRICTIONS OF GH Article II and III

e) If an Application is "Rejected with Prejudice" (i.e., irreconcilable circumstances) by the ACC, the cause for disapproval can be appealed to the Grand Harbor Board of Directors. In finding for or against the Applicant/Complainant, decisions by the GHPOA Board of Directors are indisputably final. The appeal process can be used only once for any issue.

f) One Contractor Business Sign, in compliance with the GH Sign Policy/Procedure, will be allowed. Subcontractor signs will be removed without notice and held for Owner/Builder retrieval.



PART IV. APPLICANT GRAND HARBOR BOAT DOCK AND BULKHEADING CONSTRUCTION

Property Owner Information			
_	Application # BD&B-		
For ACC	Legal ID Section: Block: Lot:		
unicatio	ns.		

Contractor Information		
Contractor Name:		
Contractor Address:		
Construction Manager Business & Cell Phones Fax:		
Contractor's Email:		
The ACC Committee and POA Staff will use email for application status and general communications. Indicate if you prefer another method of communication NO YES How?		



PART V. APPLICATION SUBMITTAL

"The undersigned Owner(s) and/or Contractor hereby request Grand Harbor Architectural Control Committee's (ACC) approval to construct a Boat Dock or Bulkhead in accordance with the Plans, Drawings, Specifications and Miscellaneous Documents submitted with this Application."

Property Owner #1	Date		
Property Owner #2	Date		
Contractor Date The Grand Harbor Community Welcomes You			

INITIAL HERE: Page Content Are Understood and Accepted		Owner #2	Builder	
ACC@GrandHarporPoa.com	Office (936) 582-1054	BD&B Applica	tion:	



BH&B CONSTRUCTION APPLICATION: CONTENTS CHECKLIST PART VI.

Applicant Owner		ACC Acceptable		
Not Inc.	Property Address			YES NO
APPLICATION (All Signatures & Initials Included & No Outstanding Dues/Fees)				
COMPLETE CONSTRUCTION PLANS (schematic drawing showing dimensions)				
SITE PLOT PLANS (Site/Plot plan to scale, with structures location)				
CANOPY Size, Shape, Color Construction Details (include sample photo)				
SJRA PERMIT (Submitted prior to refund)				
BUILDER INFORMATION (Insurance Certificate-Minimum \$1Mil, Resume and Subcontractor List)				
FEES & REFUNDABLE DEPOSITS (Checks will not be deposited until application is complete) Please submit 2 separate checks Processing Fee(s) and Refundable Deposit(s)				
PROCESSING FEE(S): (Check #1 \$				
REFUNDABLE DEPOSIT(S): (Check #2)				
Check #				
Payer:				
Make Check(s) payable to: "Grand Harbor Property Owners Assoc."				

IMPROVEMENT	PROCESSING FEE	REFUNDABLE DEPOSIT	TOTAL AMOUNT
BOAT DOCK ONLY	\$100	\$650	\$750
BOAT DOCK + CANOPY	\$100	\$650	\$750
BOAT DOCK + BULKHEAD + CANOPY	\$100	\$650	\$750
CANOPY ONLY	No Deposit	-	-
BOAT DOCK EXTENSIONS	\$100	\$400	\$500
BULKHEAD ONLY	\$100	\$400	\$500

All non-refundable processing fees will be processed immediately after submission of the complete application. All refundable deposits made will be processed immediately after ACC's final approval.

INITIAL HERE: Page Contents Are Understood and Accepted

Owner #1

Owner #2

Builder



PART VII. BOAT SLIP/ CANOPY CONSTRUCTION, INSTALLATION REQUIREMENTS

The following are specific requirements and guidelines for both the ACC and the applicants to use, and for BoD consultation in the event of a formal appeal by a disapproved applicant.

Location of "Boat Slip" Improvement

a) A Boat Slip Improvement on a GH/HS property shall be located such that the centerline of the boat slip will be approximately on the centerline of the property (off centerline not greater than +/- two (2) feet)

b) If circumstances require the Boat-Slip to be "off-center," one or two informal, signed and dated "Neighbor Affidavits" (example attached) must be acquired and submitted with the Application, wherein adjacent neighbors attest "no objection" to proposed location. In no case can the centerline of the boat slip be any closer than twenty-five (25) feet to the property sideline.

When one or both adjacent properties do not have an existing home, the ACC, according to CCR Article III, Section 3, will make a location determination for POA BoD approval.

c) The San Jacinto River Authority allows boat docks to extend forty (40) feet, perpendicular to the bulkhead, into the water on canals. However, on occasion, that dimension must be shortened so that a minimum of thirty (30) feet of navigable water way absolutely must be provided between opposing boat docks for emergency vehicle pass-through.

d) In the case of "End-of-Canal" boat-slip locations, the improvement must be engineered and coordinated with adjacent residents to ensure all properties will eventually have acceptable amounts and orientations of water frontage. All affected parties must provide affirmation of the final configuration via Neighbors Affidavits.

e) Decking necessary to service a boat slip must not be wider than five (5) feet, when constructed along either or both sides of the full slip length and must have Coast Guard approved day/night reflective material on all sides.

f) For properties without a boat slip, any decking into the water cannot extend more than fifteen (15) feet perpendicular to the bulkhead and must have Coast Guard approved day/night reflective material on all sides.

g) For all Boat Slip and Bulkhead activity, property owners are responsible for removing or leveling excess dirt left on the property after construction is completed.

h) Property owners must exercise proper erosion control management both during and after construction. This includes either properly installed sod or properly installed erosion control blankets with silt fencing and grass seed.

Boat Slip Canopy Construction

A boat slip Canopy (a.k.a., Boat Cover), including its integral supports mechanisms, is perhaps the most important of the components that can be placed at the waterfront edge of a Grand Harbor residential lot. Because of the intrusive nature of size and height, color and shape, the canopy warrants special consideration in this Application.

I) Boat slips shall be constructed utilizing a metal frame with a curved canopy. The cover must be covered with dark brown canvas. Note the green canvas will be allowed in the Grand Harbor sections where the entire canal previously standardized on green.

Builder



j) In order to optimize lake and canal views, the height of the canopy's apex point, when permanently in place on the slip/dock structure, shall not exceed 10.0 feet above the Lake Conroe average bulkhead height of 203 feet. When a variance to this height is requested, the maximum canopy height shall be limited to that necessary to cover the boat when the integral lift-with-boat is out of the water, and the water at the SJRA normal pool level of 201 feet MSL and with biminies and towers in their lowest positions.

k) When ends of the canopy covers are to be enclosed, canvas material and color matching the top shall be used.


I) Slipcovers can telescope to allow the cover length to be shortened (retracted) thereby facilitating access to the watercraft on the lift.


m) Remote actuation for opening/closing the canopy is allowed provided the mechanism is unobtrusive and fully within the confines of the covering.

n) All Covers are to be professionally fabricated and installed by SJRA-approved contractors; no home-built canopies shall be allowed.









INITIAL HERE: Page Contents Are Understood and Accepted

Owner #1

Owner #2

Builder



We have received and reviewed the "construction stipulations" and agree to abide by them during this construction period.

We acknowledge that if they are not followed and any violations are noted, we may be assessed fines if the violations are not corrected in the allotted time period.

Owner

Contractor